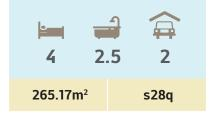


## **The Coral**



## **DOUBLE STOREY** | Pictured with the Modern Facade



L = 17.75m	W = 9.95m	
	m <sup>2</sup>	

Suits 12m frontage

		m²
	Ground Floor	105.23
	First Floor	110.48
	Alfresco	12.41
	Garage	33.67
	Porch	3.38

Disclaimer: All photographs, facades, colour schemes, floor plans and dimensions are for illustrative purposes only and may vary slightly to the end product.

## crystelehomes.com.au

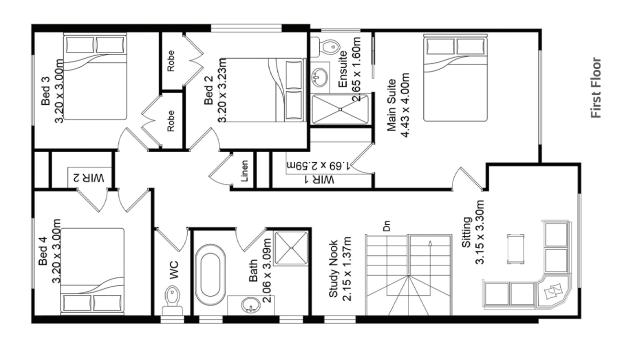


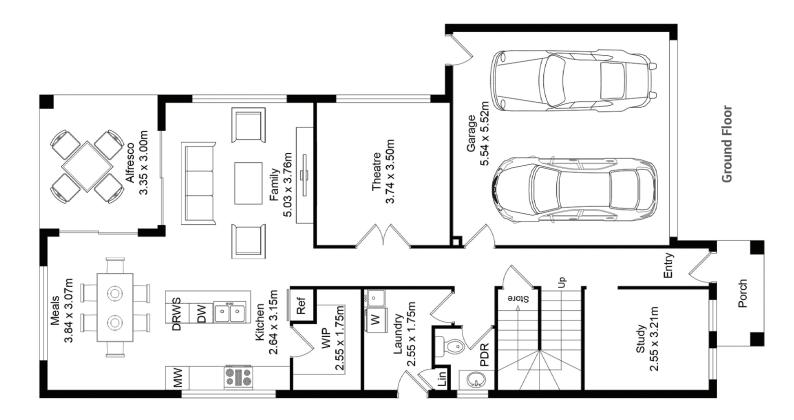












Disclaimer: All photographs, facades, colour schemes, floor plans and dimensions are for illustrative purposes only and may vary slightly to the end product.



